THE STAMFORD

243.24 sq m | 2,618.23 sq ft

4 BEDROOM DETACHED HOME PLOTS 70 & 78*





GROUND FLOOR

Living Room	5.88m x 3.80m	19'4" x 12'6"
Dining Room	4.14m x 2.36m	13′7″ x 7′9″
Kitchen/Dining/Family	701m x 5 66m	23′0″ x 18′7″

FIRST FLOOR

Bedroom 1	4.67m x 3.75m	15′4″ x 12′4″
Bedroom 2	3.99m x 3.46m	13′1″ x 11′4″
Bedroom 3	3.82m x 3.19m	12'6" x 10'6"
Bedroom 4	3.82m x 2.57m	12'6" x 8'5"

SECOND FLOOR

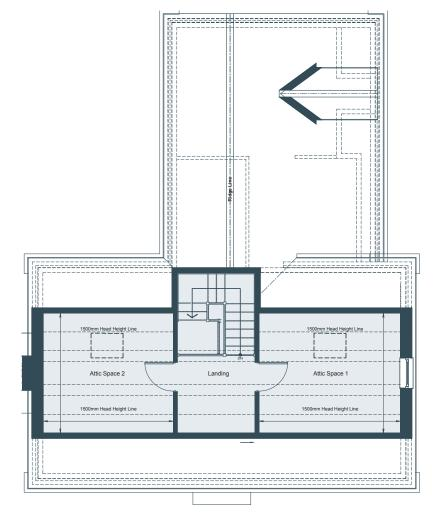
Attic Space 1	4.16m x 3.52m	13′8″ x 11′7″
Attic Space 2	3.82m x 3.52m	12'6" x 11'7"

*Plot handed to floorplan shown

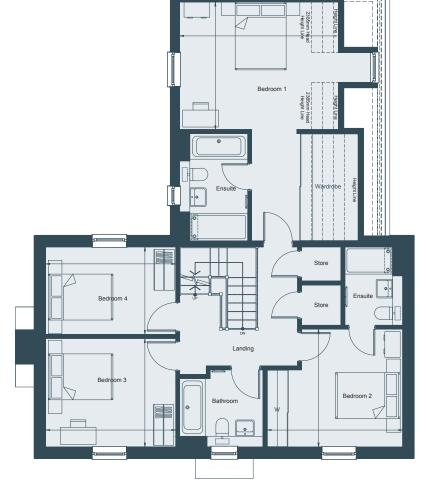




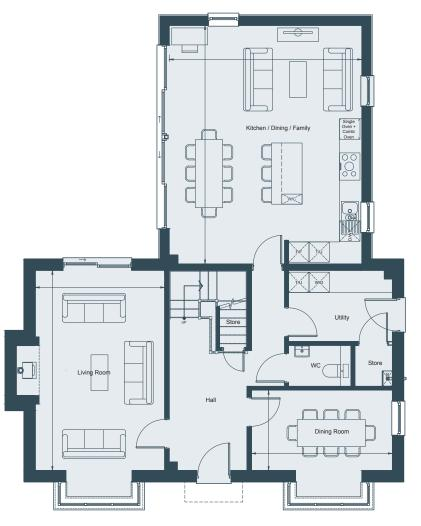
The information in this document is intended as a guide only and is subject to change without prior notice. Accordingly, due to the City & Country policy of continual improvement, the finished product may vary from the information provided and City & Country reserves the right to amend the specification. All dimensions stated are approximate only with maximum dimensions and may alter through the construction phase with interior finishes. You are therefore advised not to order any carpets, appliances or other goods which depend upon accurate dimensions before carrying out a check measure within you reserved property. Floorplans not to scale. July 2022.



SECOND FLOOR



FIRST FLOOR



GROUND FLOOR